

Protection of civilians: Human rights violations documented in provinces affected by conflict

United Nations Joint Human Rights Office in the DRC (UNJHRO) MONUSCO - OHCHR

December 2019

REPORTED HUMAN RIGHTS VIOLATIONS IN DEMOCRATIC REPUBLIC OF THE CONGO (DRC)

Figure 1. Percentage of violations per territory North Kivu Kasai Kamonia (Kas.) 5% Nyiragongo 9 95% 100% Rutshuru Tshikapa (Kas.) Luebo (Kas.) 100% Lubero 40% Kananga (Kas. C) 100% 27% Beni Luiza (Kas. C) 100% Masisi Kazumba(Kas. C) 100% Goma Demba (Kas. C) 100% **50%** Butembo Miabi (Kas. 0) 100% Walikale Tshilenge (Kas. 0) 100% South Kivu Maniema Uvira 7 25% Kabambare 829 18% Kabare 22 Kindu 28% 29% Mwenga 100% Kibombo Fizi 100% Kasongo Idjwi 100% Bukavu 100% Kailo Shabunda 100% Tanganyika Kalehe Kalemie [Walungu Nyunzu Ituri Moba 100% 100% Djugu Kongolo Mahagi 50% Mambasa % by State agents % by armed groups

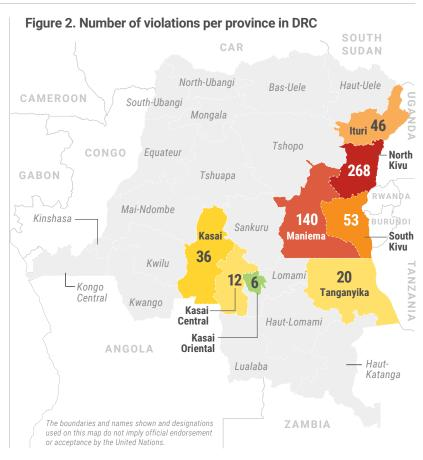


Figure 3/4. Quarterly evolution of the number of human rights violations / Reported violations per alleged perpetrator

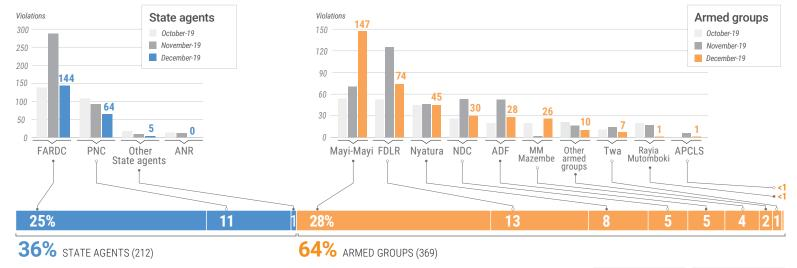
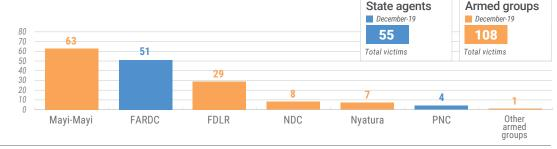


Figure 5. Number of adult victims of CRSV by perpetrators

The provinces concerned in this section are determined by the MARA Working Group which reports to the SRSG on Sexual Violence in Conflict. In 2019, they include the provinces above as well as Haut-Katanga, Lualaba, Haut-Lomami and Tshopo.





Documented violations of human rights and fundamental freedoms linked to restrictions on democratic space in the DRC

United Nations Joint Human Rights Office in the DRC (UNJHRO) MONUSCO - OHCHR

December 2019

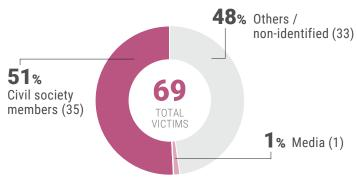
REPORTED HUMAN RIGHTS VIOLATIONS IN DEMOCRATIC REPUBLIC OF THE CONGO (DRC)

20%
Armed groups (8)

15% ANR (6)

17% FARDC (7)

Figure 2. Percentage of victims and reported affiliation



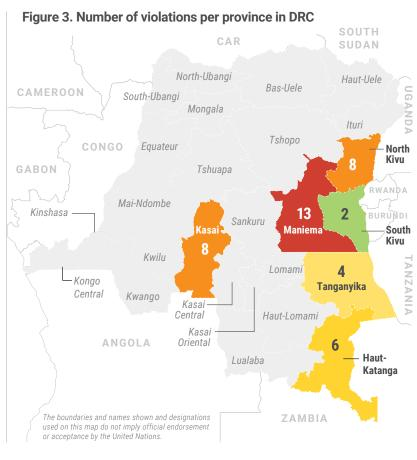
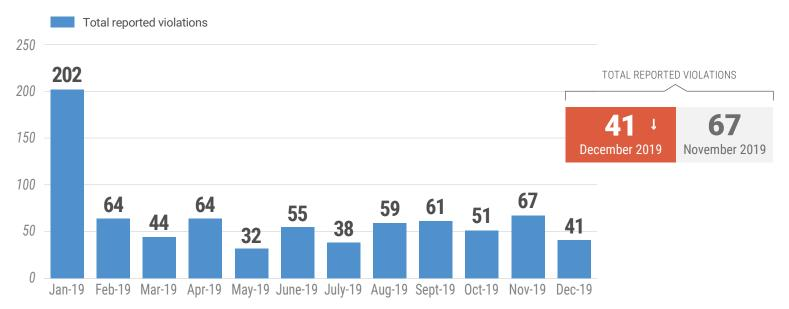


Figure 4. Quarterly evolution of human rights violations documented in 2019



The figures mentioned in this fact sheet do not reflect a complete overview of the human rights violations in the DRC but only relate to the cases documented and verified by the UNJHRO through OHCHR methodology and standards. Statistics on the number of violations reported may increase or decrease over a given period of time due to numerous factors outside the control and/or knowledge of the UNJHRO, and must therefore be used with caution.

Creation Date: 23 Jan. 2020 Sources: OHCHR, UNJHRO Contact: monusco-jhro-nri@un.org