

Protection of civilians: Human rights violations documented in provinces affected by conflict

United Nations Joint Human Rights Office in the DRC (UNJHRO) MONUSCO - OHCHR

February 2020

REPORTED HUMAN RIGHTS VIOLATIONS IN DEMOCRATIC REPUBLIC OF THE CONGO (DRC)

Figure 1. Percentage of violations per territory North Kivu Kasai 2% Nyiragongo 9 Kamonia (Kas.) 5% 95% Luebo (Kas.) 20% 100% Rutshuru 80 42% Tshikapa (Kas.) 100% Beni llebo (Kas.) 100% 4% Masisi Kananga (Kas. C) 100% Lubero 14% 86% Dibaya (Kas. C) 100% Butembo 95% Kazumba (Kas. C) 100% 54% Goma Miabi (Kas. 0) 100% South Kivu Maniema Uvira 659 35% Kabambare 68% 33% Fizi Shabunda 67% Kasongo 60% Kabare Kindu Mwenga Pangi Walungu Tanganyika Kalehe Kalemie 20% Ituri Nyunzu Djugu 639 38% Kabalo 100% Irumu Manono 100% Mahagi Moba 100% Mambasa 100% Bunia % by State agents % by armed groups

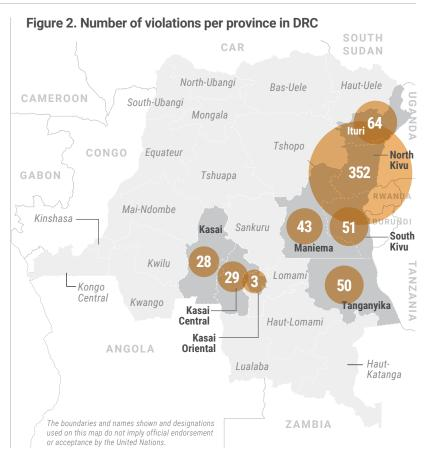


Figure 3/4. Quarterly evolution of the number of human rights violations / Reported violations per alleged perpetrator

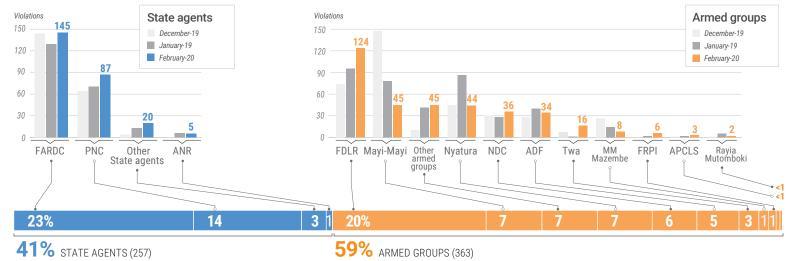
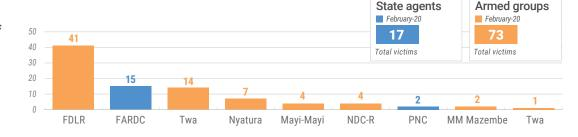


Figure 5. Number of adult victims of CRSV by perpetrators

The provinces concerned in this section are determined by the MARA Working Group which reports to the SRSG on Sexual Violence in Conflict. In 2020, they include the provinces above as well as Haut-Katanga, Lualaba, Haut-Lomami and Tshopo.





Documented violations of human rights and fundamental freedoms linked to restrictions on democratic space in the DRC

United Nations Joint Human Rights Office in the DRC (UNJHRO) MONUSCO - OHCHR

February 2020

REPORTED HUMAN RIGHTS VIOLATIONS IN DEMOCRATIC REPUBLIC OF THE CONGO (DRC)

Figure 1. Percentage of alleged perpetrators

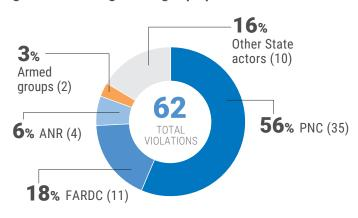
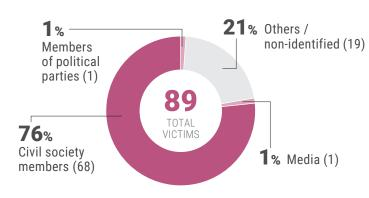


Figure 2. Percentage of victims and reported affiliation



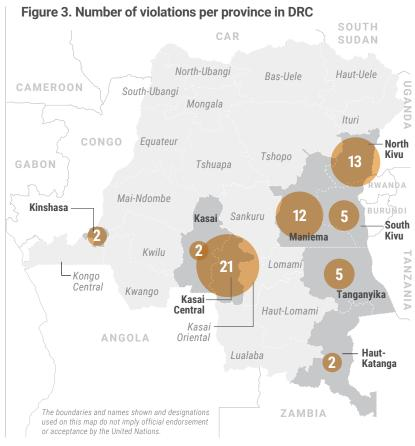


Figure 4. Quarterly evolution of human rights violations documented in 2020





The figures mentioned in this fact sheet do not reflect a complete overview of the human rights violations in the DRC but only relate to the cases documented and verified by the UNJHRO through OHCHR methodology and standards. Statistics on the number of violations reported may increase or decrease over a given period of time due to numerous factors outside the control and/or knowledge of the UNJHRO, and must therefore be used with caution.

Creation Date: 23 Mar. 2020 Sources: OHCHR, UNJHRO Contact: monusco-jhro-nri@un.org