

Protection of civilians: Human rights violations documented in provinces affected by conflict

United Nations Joint Human Rights Office in the DRC (UNJHRO) MONUSCO - OHCHR

July 2019

REPORTED HUMAN RIGHTS VIOLATIONS IN DEMOCRATIC REPUBLIC OF THE CONGO (DRC)

Figure 1. Percentage of violations per territory North Kivu Kasai Luebo (Kas.) 100% Beni 80 49% Kamonia (Kas.) 100% Rutshuru 54% Tshikapa (Kas.) 27 Lubero Mweka (Kas.) 100% 4% Masisi llebo (Kas.) 100% Nyiragongo 38% Kananga (Kas. C) 100% Butembo 100% Kazumba (Kas. C.) 100% Walikale Demba (Kas. C.) 3 67% Goma 100% Ituri South Kivu 33% Irumu 67 Uvira 5 Mambasa 100% 58% Fizi Djugu 100% 67% Kalehe 100% Bunia Bukavu 100% Mwenga 31% Tanganyika Kabare 100% Kalemie Walungu Moba Shabunda Manono 100% 100% Nyunzu Maniema Kabambare 85 Kindu % by State agents % by armed groups

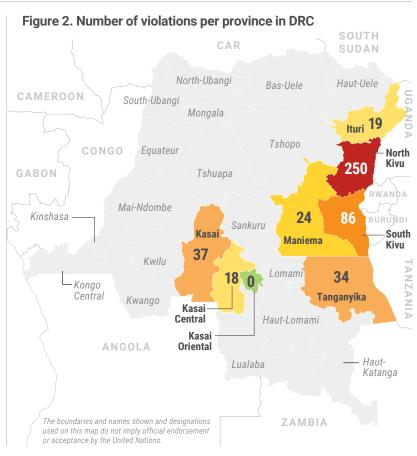
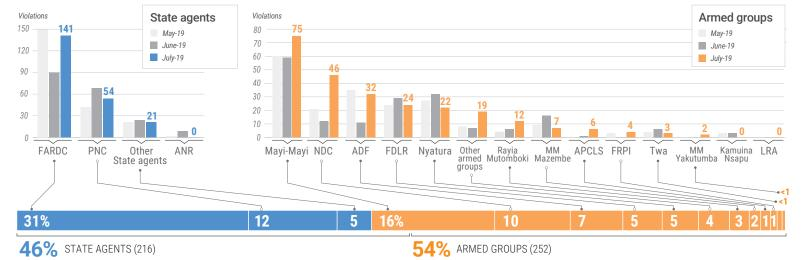
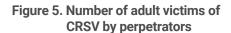
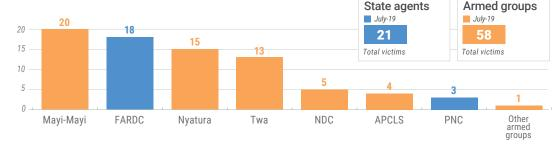


Figure 3/4. Quarterly evolution of the number of human rights violations / Reported violations per alleged perpetrator





The provinces concerned in this section are determined by the MARA Working Group which reports to the SRSG on Sexual Violence in Conflict. In 2019, they include the provinces above as well as Haut-Katanga, Lualaba, Haut-Lomami and Tshopo.







Documented violations of human rights and fundamental freedoms linked to restrictions on democratic space in the DRC

United Nations Joint Human Rights Office in the DRC (UNJHRO) MONUSCO - OHCHR

July 2019

REPORTED HUMAN RIGHTS VIOLATIONS IN DEMOCRATIC REPUBLIC OF THE CONGO (DRC)

Figure 1. Percentage of alleged perpetrators

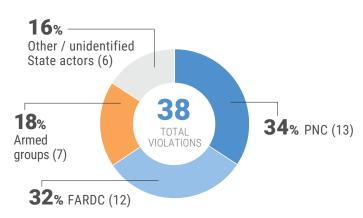
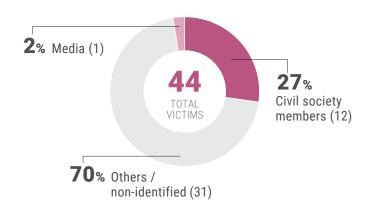


Figure 2. Percentage of victims and reported affiliation



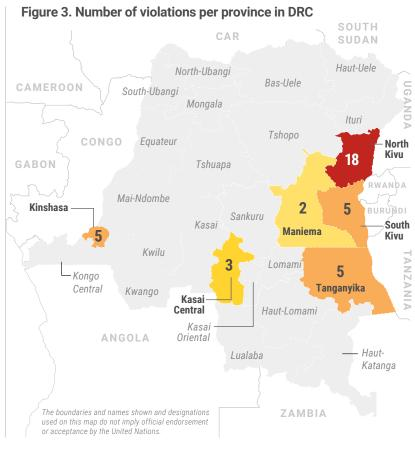
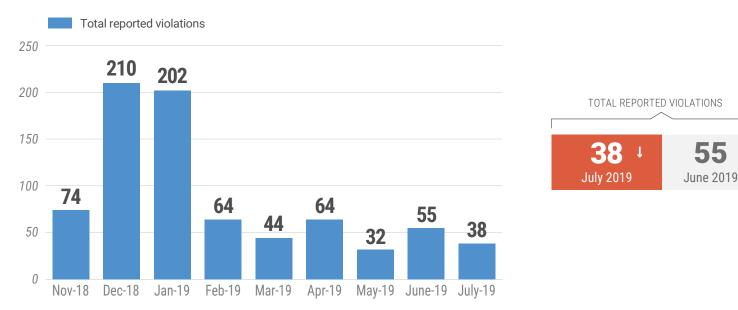


Figure 4. Quarterly evolution of human rights violations documented in 2019



The figures mentioned in this fact sheet do not reflect a complete overview of the human rights violations in the DRC but only relate to the cases documented and verified by the UNJHRO through OHCHR methodology and standards. Statistics on the number of violations reported may increase or decrease over a given period of time due to numerous factors outside the control and/or knowledge of the UNJHRO, and must therefore be used with caution.

Creation Date: 20 Aug 2019 Sources: OHCHR, UNJHRO Contact: monusco-jhro-nri@un.org