

% by State agents% by armed groups

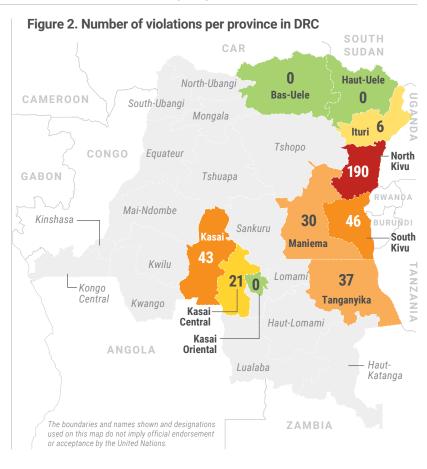
## Protection of civilians: Human rights violations documented in provinces affected by conflict

United Nations Joint Human Rights Office in the DRC (UNJHRO) MONUSCO - OHCHR

June 2019

## REPORTED HUMAN RIGHTS VIOLATIONS IN DEMOCRATIC REPUBLIC OF THE CONGO (DRC)

Figure 1. Percentage of violations per territory North Kivu Kasai 48% Luebo (Kas.) 100% Beni 5 Kamonia (Kas.) 100% Rutshuru 84 43% Tshikapa (Kas.) 100% Lubero Mweka (Kas.) 100% 20% Masisi 80 llebo (Kas.) 100% Nyiragongo 84 16% Kananga (Kas. C) 100% Butembo 75% Kazumba (Kas. C.) 100% Walikale 40% Demba (Kas. C.) South Kivu Ituri Uvira 29% 100% Irumu 64% Fizi 36 33% Kalehe Tanganyika Bukavu Kalemie 75 Mwenga 40% Moba 100% Kabare 100% Walungu Maniema Shabunda Kabambare 90 10% Kindu 100% Kasongo Lubutu 100%



10

Total victims

Nyatura

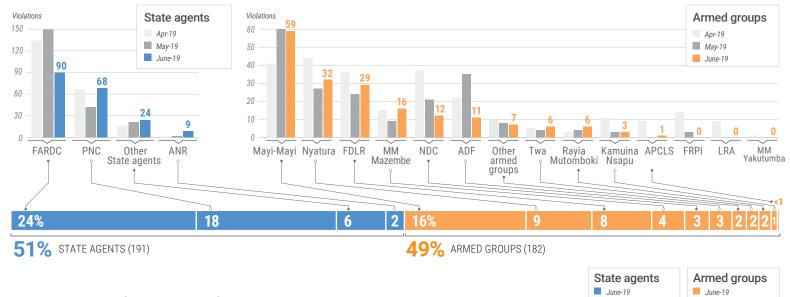
NDC

Total victims

Kamuina Nsapu

PNC

Figure 3/4. Quarterly evolution of the number of human rights violations / Reported violations per alleged perpetrator



. Haut-Lomami and Tshopo.

Figure 5. Number of adult victims of

The provinces concerned in this section are determined by

the MARA Working Group which reports to the SRSG on

Sexual Violence in Conflict. In 2019, they include the provinces above as well as Haut-Katanga, Lualaba.

**CRSV** by perpetrators

54

**FDLR** 

50

40 30

20

10

Mayi-Mayi

9

**FARDC** 



## Documented violations of human rights and fundamental freedoms linked to restrictions on democratic space in the DRC

United Nations Joint Human Rights Office in the DRC (UNJHRO) MONUSCO - OHCHR

June 2019

## REPORTED HUMAN RIGHTS VIOLATIONS IN DEMOCRATIC REPUBLIC OF THE CONGO (DRC)

Figure 1. Percentage of alleged perpetrators

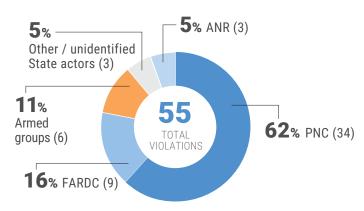
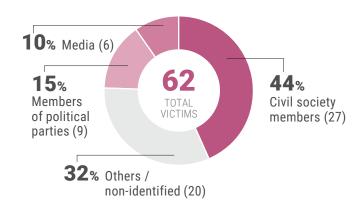


Figure 2. Percentage of victims and reported affiliation



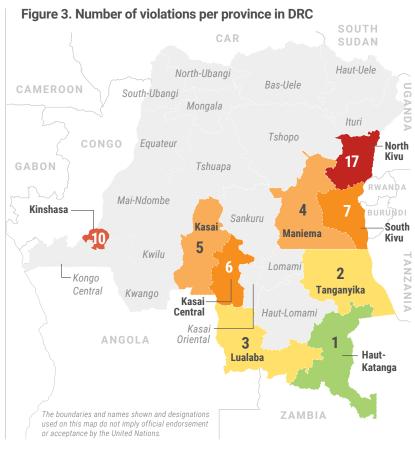
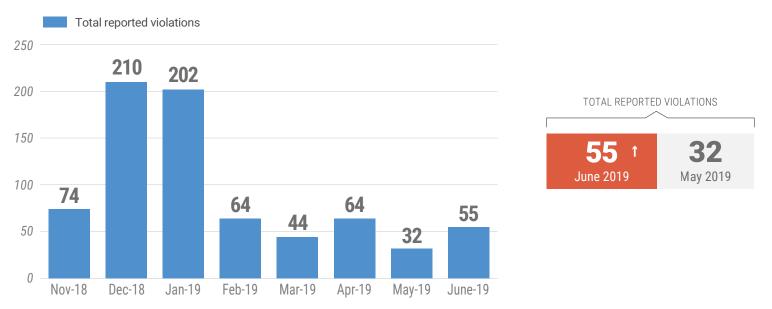


Figure 4. Quarterly evolution of human rights violations documented in 2019



The figures mentioned in this fact sheet do not reflect a complete overview of the human rights violations in the DRC but only relate to the cases documented and verified by the UNJHRO through OHCHR methodology and standards. Statistics on the number of violations reported may increase or decrease over a given period of time due to numerous factors outside the control and/or knowledge of the UNJHRO, and must therefore be used with caution.

Creation Date: 23 July 2019 Sources: OHCHR, UNJHRO Contact: monusco-jhro-nri@un.org