

## Protection of civilians: Human rights violations documented in provinces affected by conflict

United Nations Joint Human Rights Office in the DRC (UNJHRO) MONUSCO - OHCHR

July 2021

## REPORTED HUMAN RIGHTS VIOLATIONS IN DEMOCRATIC REPUBLIC OF THE CONGO (DRC)

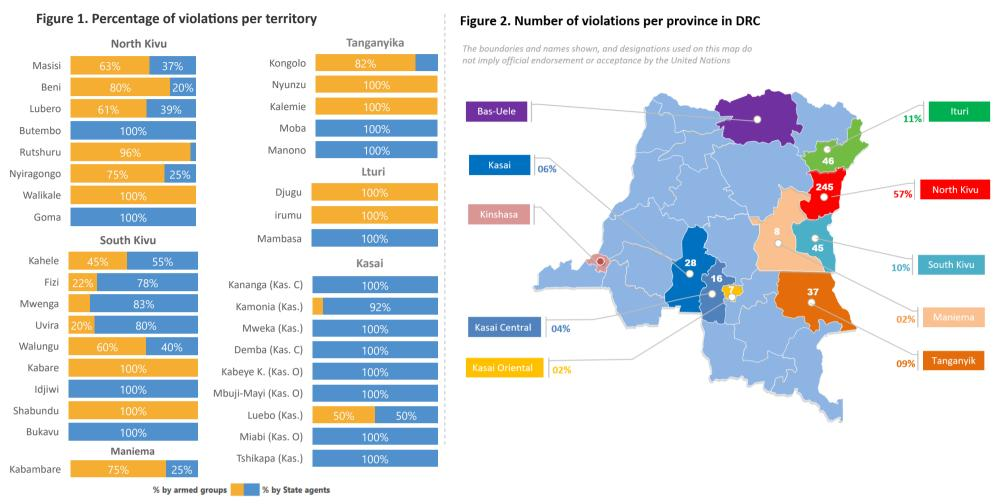
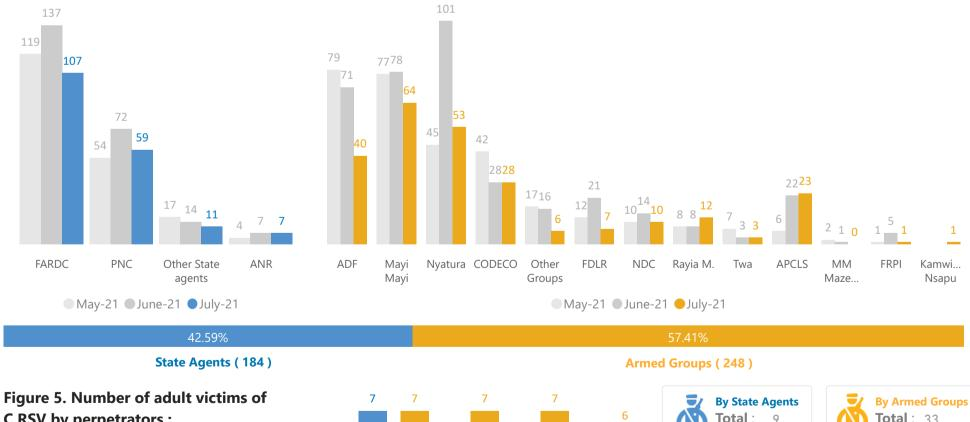
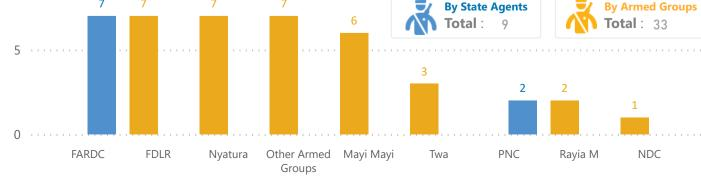


Figure 3/4. Quarterly evolution of the number of human rights violations / Reported violations per alleged perpetrator



**C.RSV** by perpetrators:

The provinces concerned in this section are determined by the MARA Working Group which reports to the SRSG on Sexual Violence in Conflict In 2021.





Total reported violations

63

60

40

20

0

## Documented violations of human rights and fundamental freedoms linked to restrictions on democratic space in the DRC

United Nations Joint Human Rights Office in the DRC (UNJHRO) MONUSCO - OHCHR

July 2021

## REPORTED HUMAN RIGHTS VIOLATIONS IN DEMOCRATIC REPUBLIC OF THE CONGO (DRC)

Figure 1. Percentage of alleged perpetrators

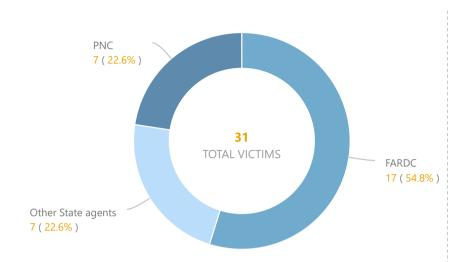
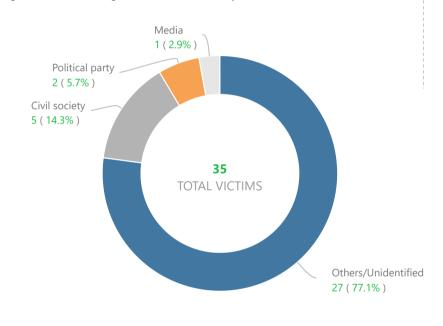


Figure 2. Percentage of victims and reported affiliation



44

April-21

June -21

40

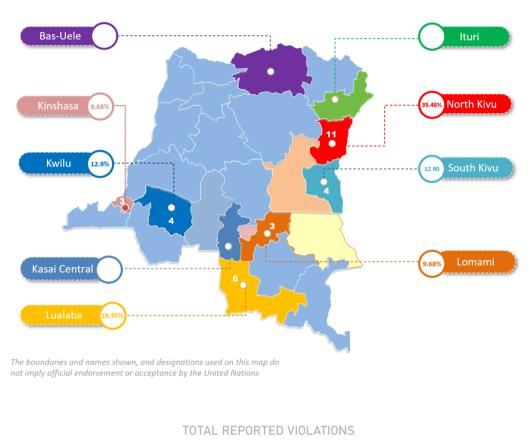
39

March-21

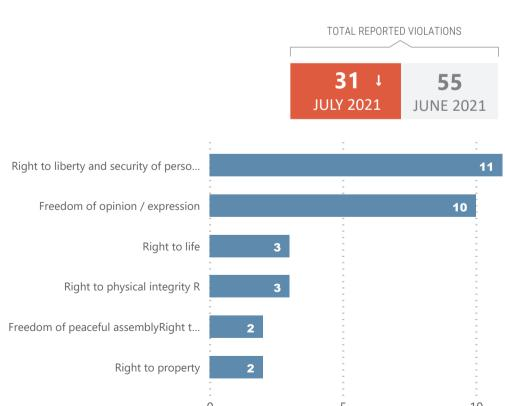
31

July-21

Figure 3. Number of violations per province in DRC



63.95%



The figures mentioned in this fact sheet do not reflect a complete overview of the human rights violations in the DRC but only relate to the cases documented and verified by the UNJHRO through OHCHR methodology and standards. Statistics on the number of violations reported may increase or decrease over a given period of time due to numerous factors outside the control and/or knowledge of the UNJHRO, and must therefore be used with caution.

July June

36.05%

Feb-21